

INVESTIGATING HOW YOU LEARN

Brought to you by:

Access Services, Tutoring, Academic Development, & IT

AGENDA



Learning Styles Assessment



Understanding Learning Styles



Applying Learning Modalities



Q & A

LEARNING STYLES ASSESSMENT

VISUAL

AUDITORY

KINESTHETIC/ TACTILE



Printer Friendly Version



STUDENTS

PARENTS

COUNSELORS

Career Planning Preparing for School Paying for School Self-Assessments What Kind of Student Are You?

What's Your Learning Style? The Results

Your Scores:

Auditory: 25%

Visual: 45%

Tactile: 30%

You are a Visual learner! Theck out the information below, or view all of the learning styles.

▶ What's Your Learning Style?

Which Study Habits Can You Improve?

How Strong Is Your Character?

Questions From Students



My Smart Borrowing

Visua

If you are a visual learner, you learn by reading or seeing pictures. You understand and remember things by sight. You can picture what you are learning in your head, and you learn best by using methods that are primarily visual. You like to see what you are learning.

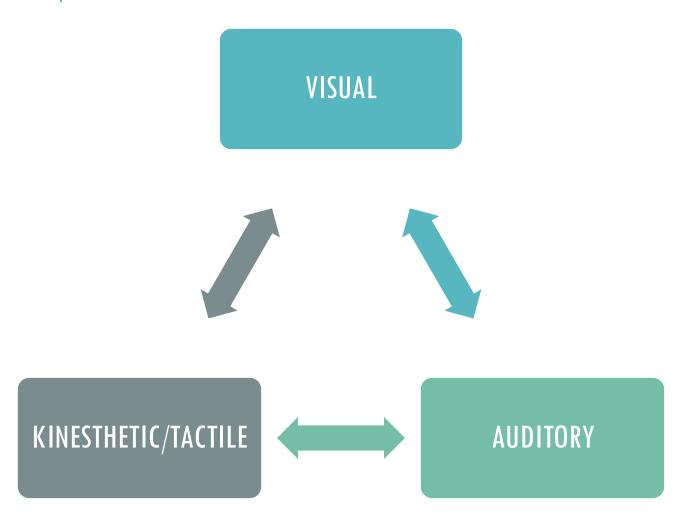
As a visual learner, you are usually neat and clean. You often close your eyes to visualize or remember something, and you will find something to watch if you become bored. You may have difficulty with spoken directions and may be easily distracted by sounds. You are attracted to color and to spoken language (like stories) that is rich in imagery.

Here are some things that visual learners like you can do to learn better:

- Sit near the front of the classroom. (It won't mean you're the teacher's pet!)
- · Have your eyesight checked on a regular basis.
- · Use flashcards to learn new words.
- . Try to visualize things that you hear or things that are read to you.
- · Write down key words, ideas, or instructions.
- . Draw pictures to help explain new concepts and then explain the pictures.
- Color code things.
- · Avoid distractions during study times.

Remember that you need to see things, not just hear things, to learn well.

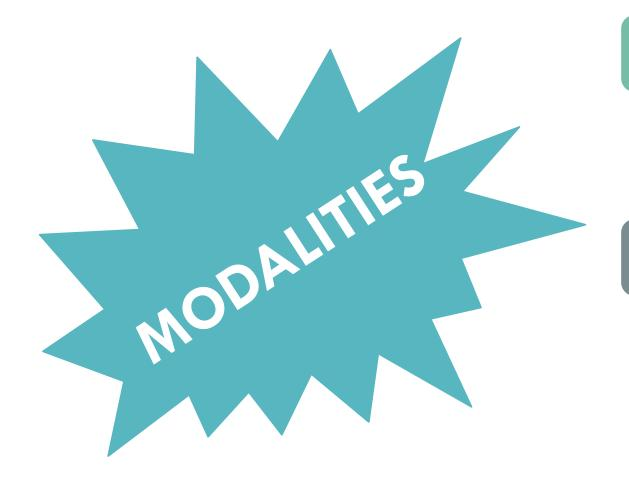
WHAT REALLY ARE THE LEARNING STYLES?



- Work together rather than individually
- Source of identity for success
- Provide multiple pathways to success
- Aid us in finding meaningful connections between what we learn
- More of a preference than style



HOW DO I APPLY THIS INFORMATION?



What is a modality?

"a particular way of doing or experiencing something"

Modalities for YOU to Succeed

- D2L Readspeaker Text-to-Speech
- Zoom Annotate
- Bilateral Scribble Drawing
- Textbook Modalities

READSPEAKER TEXT-TO-SPEECH

What is it?

"ReadSpeaker Text-to-Speech accommodates students who need the oral presentation of materials, not only to read materials, but also to highlight the words along the way."

What are my options?

webReader



Used to listen to D2L course content (assignments, quizzes)

docReader



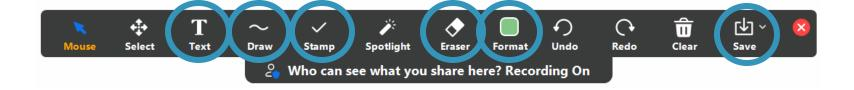
Used to listen to documents (Word, PPT, PDF) in D2L courses

TextAid



Used to listen to webpages, ebooks, scanned documents

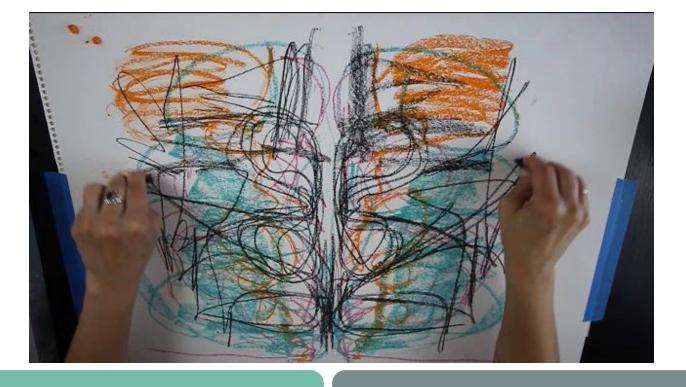
ZOOM ANNOTATE



Other Info to Remember:

- Allows you to collaborate & engage no matter who is sharing their screen
- If you make an annotation while someone else is sharing their screen, your name will appear next to it.
- Must be turned on in your Zoom settings

BILATERAL SCRIBBLE DRAWING



Importance:

- Helps regulate emotions/anxiety
- Gives your mind a short break

How-to:

- Grab blank piece of paper & 2 colored writing tools
 - Begin scribbling
 - Continue for 1-2 minutes
- Begin scribbling again with 2 different colors, this time making sure to also crossover hands to both sides of paper
 - Continue for 1-2 minutes

TEXTBOOK MODALITIES (PHYSICAL VS. E-BOOK)

Same as a Physical Book:

- Highlight important information
- Write comments
- Develop flashcards based on notes

Extra Perks of E-Books:

- Some save all your highlights & comments in one place
- Provide text-to-speech for listening
- Provide citation information





Academic Support Home > Student Resources >

Student Resources ACADEMIC SUPPORT Testing Center Tutoring

Academic Support TUTORING

Math Resource Center **Tutoring Center** Writing Center

Tutoring at NHCC is staffed by a team of student, faculty, and professional tutors committed to student success. Individual appointments can be made for up to an hour and on a recurring basis. Our tutors can assist you in a variety of subject areas.

Tutor Services

Tutoring Center >

SELECT LANGUAGE V I AM A... V

The Tutoring Center is staffed by a team of both student and faculty level tutors who are committed to student success. Individual appointments can be made for up to an hour and on a recurring basis. Our tutors can assist you in a variety of subject areas.

Math Resource Center >

Staffed by experienced paraprofessionals, the Math Resource Center (MRC) provides drop-in tutoring in any math or math-related course. Our goal it to help students become independent learners.

Writing Center >

CONTACT US

The Writing Center offers feedback and instruction to students writing for any course. Writing Center staff can help students brainstorm before writing, develop ideas while drafting, and discover revising and editing skills to strengthen their writing process.

Contact Tutoring

CONTACT INFORMATION

TUTORING:

PHONE: 763-424-0927

EMAIL: <u>TUTORING@NHCC.EDU</u>

ACCESS SERVICES:

PHONE: 763-493-0555

EMAIL: DISABILITY@NHCC.EDU

IT:

PHONE: 763-424-0957

EMAIL: <u>HELPDESK@NHCC.EDU</u>

END OF SESSION SURVEY





Let us know how this session helped you!

Want to talk with someone more about this? Let us know here!

SOURCES

Videos About Learning Styles:

* TEDxTalk: Learning Styles & the Importance of Critical Self-Reflection

ReadSpeaker D2L How-to Videos Playlists:

- IT Informational Article
- ❖ WebReader How-To
- DocReader How-To
- TextAid How-To

Zoom Annotate:

- Informational and How to Set Up Video
- Features Details